Children WITH DISABILITIES IN VIET NAM

FINDINGS OF VIET NAM'S NATIONAL SURVEY ON PEOPLE WITH DISABILITIES 2016-2017



HA NOI, NOVEMBER, 2018





Children WITH DISABILITIES IN VIET NAM

Disability among children is more difficult to assess than that among adults because children are developing over time. Particular age-appropriate activities such as mobility, cognition, communication, playing, making friends, behaving, and staying on task, can be performed with variation among children, but without necessarily being considered as an impairment. As such, it is important to use disability identification instruments that work well for children. The National Survey on People with Disabilities successfully conducted by the General Statistics Office of Viet Nam in 2016-2017 with technical assistance by UNICEF, used the Child Functioning Module developed by the Washington Group and UNICEF in 2016 to identify children with disabilities. Viet Nam is among the first countries in the world to adopt this international standard tool.

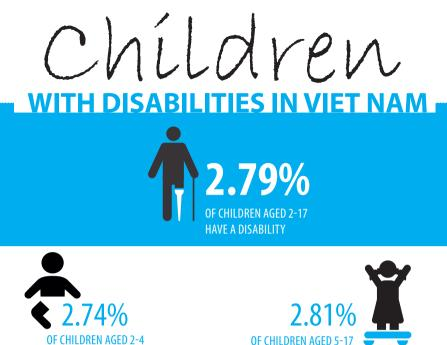


According to the Convention on the Rights of Persons with Disabilities, the Sustainable Development Agenda 2030 and the Incheon "Making the Rights Real" Strategy on people with disabilities in the Asia-Pacific region the period 2012-2023, disability arises from the interaction of a person's impairments with environmental barriers. Disability is the restriction of participation in life and social activities that result from this interaction.

INTRODUCTION

Children with disabilities are a target group of social policies of Viet Nam that are designed to fulfil their human rights and eliminate disparities. To this end, statistically sound, valid and reliable data on the situation of children with disabilities are essential to inform how well the policies achieve set objectives, what areas need improvements and whether new policies should be developed. This publication presents the information on children with disabilities collected from the National Survey on People with Disabilities 2016-2017.

To measure disability among children, the National Survey asked for information about people aged 2 to 17 years.



OF CHILDREN AGED 5-17 Have a disability





MULTIDIMENSIONALLY POOR HOUSEHOLDS

HAVE A DISABILITY

2.94% of children with disabilities live in rural areas



OF CHILDREN WITH DISABILITIES LIVE IN URBAN AREAS

CHILDREN WITH DISABILITIES AGED 2-17

3,48%

KINH

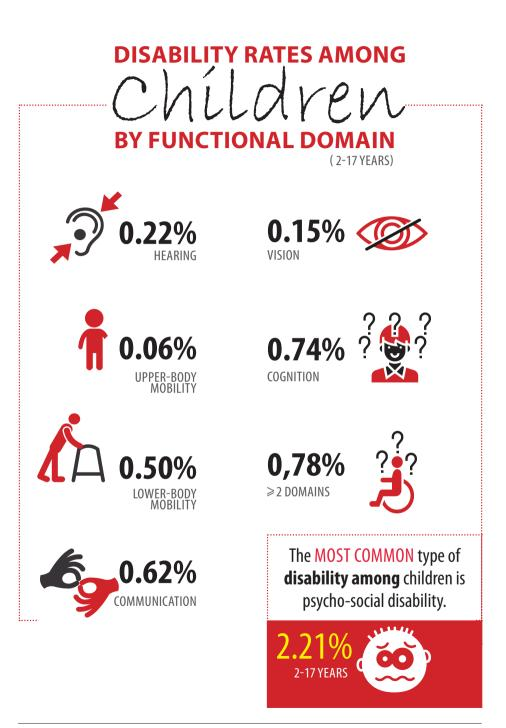
ETHNIC MINORITIES





DISABILITY RATES AMONG CHILDREN BY FUNCTIONAL DOMAIN

Children with different types of disabilities may encounter different barriers.



CHILDREN WITH DISABILITIES AND EDUCATION

Education is the gateway to better employment and greater civic engagement.

0.5% of children with disabilities are in a **special classroom**. Almost 1.0% are in a **special school**;

2.9% of schools have **infrastructure suitable** for people with disabilities and 9.9% have **sanitation facilities** designed to **meet needs** of people with disabilities;

55.5% of people with disabilities aged 5-24 years attending school enjoy **reduction or exemption of tuition fees**;

Schooling opportunity for 5-14 year old children with disabilities in **multidimensionally** poor households is about 21% lower than that of children without disabilities.

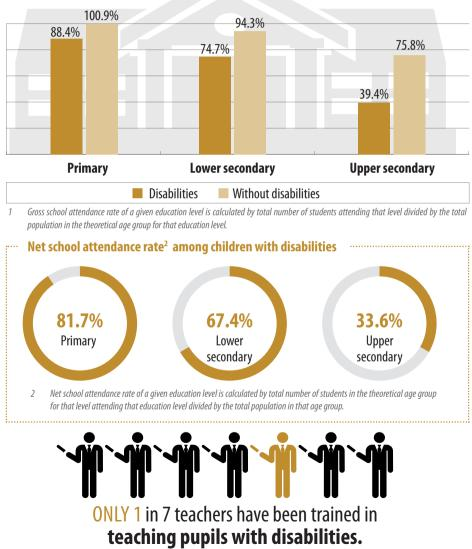


The gir and gia No en in the macine con lin there up bick huyin de atter the macine con lin there up bick huyin de atter them Sée chose me con the chi big atter at the fon ion min nyugin yung nik hi di atter at the phike suice doi quie, ti do ba me con till the suice and con mong see do en ine con due how on till the suice and con the girls in a of the mathematic in yung the taken and more see in a con due how not the see con the girls in a of the mathematic in the solue bornen dee is can the new how you with the con the see the mathematic in yus the taken con the set is can the new mile in the see con the set is a set of the mathematic in the solue borne on the set of the set of the lin charcon & this most how me con the set of nine on you we are mile doing do nue mine be led on on those bei me is not in the char con that lin those we we we we doite the tak you we use an one of the doite the tak you we we mile

CHILDREN WITH DISABILITYES IN VIET NAM

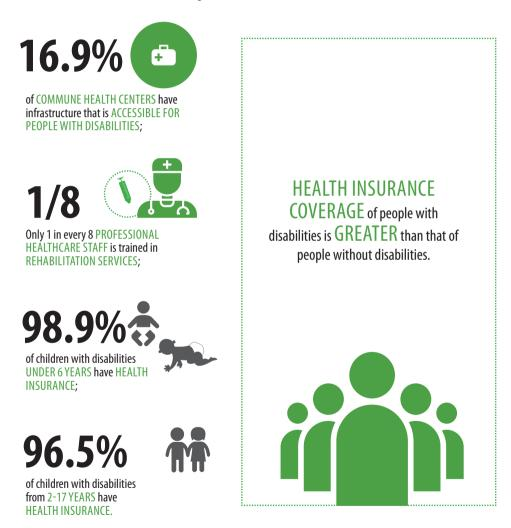
Children with disabilities and education

Gross school attendance rate¹



CHÍLDYEN WITH DISABILITIES AND HEALTH CARE

Children with disabilities often have a greater need for health care.





CHILDREN WITH DISABILITIES AND HEALTH CARE

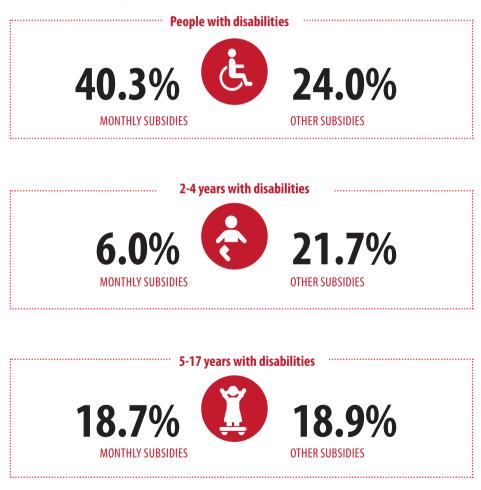
57.3% of commune health centers have **rehabilitative** programmes;

2% of children with disabilities aged 2-15 receive **rehabilitation** services when getting sick or injured;

90.6% of commune health centers have education programmes on health care for people with disabilities.

Children with disabilities and social protection

Social protection systems are designed to ensure a minimum level of well-being for all citizens, to build inclusive societies and to promote social cohesion.





CHILDREN WITH DISABILITIES AND SOCIAL PROTECTION

A person with disabilities receives 546,000 VND/month on average of social assistance;

A person with disabilities living in a poor household receives **417,000 VND/month** on average of social assistance;

A person with disabilities living in a non-poor household receives **587,000 VND/month** on average of social assistance.



16.8%

of children with disabilities from 2-15 years have a disability certificate.



7,695 of people with disabilities living in care institutions are under 18 years.



CHILDREN WITH DISABILITIES AND SOCIAL PARTICIPATION

Inclusion of all children with disabilities is one of the goals to achieve sustainable development.




Children with disabilities in **urban** areas are more likely (almost 2 TIMES) to have **toys, books and comics** than their peers in **rural** areas.



Children WITH DISABILITIES

AND SOCIAL PARTICIPATION

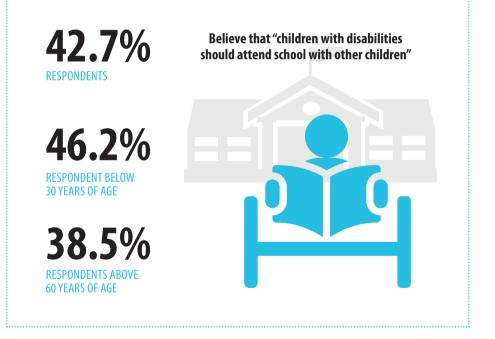


CHILDREN WITH DISABILITIES IN VIET NAM

Children

WITH DISABILITIES & ATTITUDES

Community's attitudes towards children with disabilities is a key factor enabling their social participation.



CHILDREN WITH DISABILITIES AND ATTITUDES



24.0%

of respondents believe that children with disabilities should study in a special school.



28.8%

of respondents believe that the decision whether children with disabilities should study in a mainstream school or in a special school should depend on their level with disability.

Children WITH DISABILITIES IN VIET NAM

	70
Prevalence rate of disability among children	2.79
Rate of disability among children aged 2-4 years	2.74
Rate of disability among children aged 5-17 years	2.81
Rate of children with disabilities aged 2-4 years having their birth registered	97.22
Rate of children with disabilities aged 2-15 years having a disability certificate	16.8
Gross primary school attendance rate among children with disabilities	88.41
Gross lower secondary school attendance rate among children with disabilities	74.64
Gross upper secondary school attendance rate among children with disabilities	39.35
Net primary school attendance rate among children with disabilities	81.69
Net lower secondary school attendance rate among children with disabilities	67.43
Net upper secondary school attendance rate among children with disabilities	33.56
Rate of children with disabilities aged 2-15 years sick, injured within last 12 months	79.8
Rate of children with disabilities under 6 years with health insurance	98.9
Rate of children with disabilities aged 2-17 years with health insurance	96.5
Rate of children with disabilities aged 2- 5 years that have books, comics for children	34.01
Rate of children with disabilities aged 2- 5 years that have toys for children	79.67

%

	%
Rate of children with disabilities aged 2- 5 years that have books, comics and toys for children	32.82
Rate of children with disabilities aged 6-15 years that have mobile phones	15.41
Rate of children with disabilities aged 6-15 years that have access to Internet	40.92
Rate of children with disabilities aged 2-14 years that have access to clean water	91.50
Rate of children with disabilities aged 2-14 years using sanitary latrines	70.20
Rate of children with disabilities aged 2-14 years that have access to clean water and sanitary latrines	67.40
Rate of children with disabilities aged 2-14 years living in a household with electricity	96.80
Rate of children with disabilities aged 2-14 years living in a household with radios	9.00
Rate of children with disabilities aged 2-14 years living in a household with televisions	89.60
Rate of children with disabilities aged 2-14 years living in a household with computers	19.40
Rate of respondents that believe that children with disabilities should study with other children	42.70
Rate of respondents that believe that children with disabilities should study in a special school	24.00
Rate of schools that have students with disabilities	71.40
Rate of schools that have infrastructure accessible to people with disabilities	2.90
Rate of schools that have ramps suitable for people with disabilities	8.10
Rate of schools that have sanitation facilities accessible to people with disabilities	9.90



General Statistics Office of Vietnam No 54 Nguyen Chi Thanh, Dong Da, Ha Noi

Tel: 04.37332997 - 04.38464921 Fax: 024 73077997 Email: banbientap@gso.gov.vn Website: www.gso.gov.vn



The Green One UN House 304 Kim Ma, Ba Dinh District Ha Noi - Viet Nam

Tel: +84 24 3.850.0100 Fax: +84 24 3.726.5520 Email: hanoi.registry@unicef.org Web: www.unicef.org/vietnam

Follow us:

- www.facebook.com/unicefvietnam
- www.youtube.com/unicefvietnam